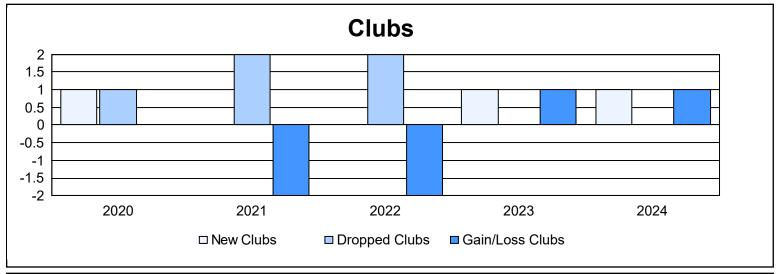
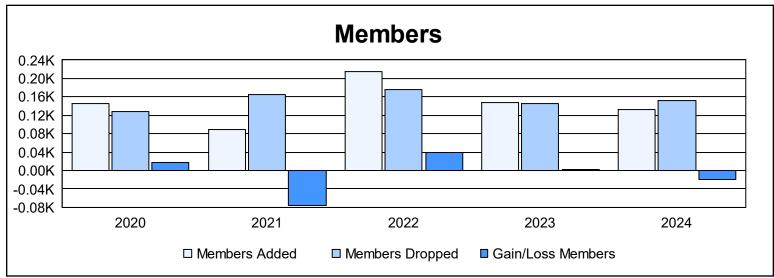
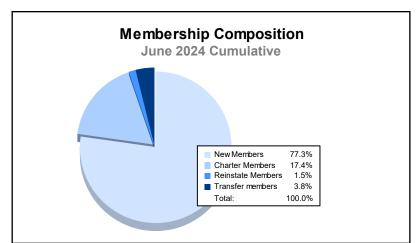
District 18 L

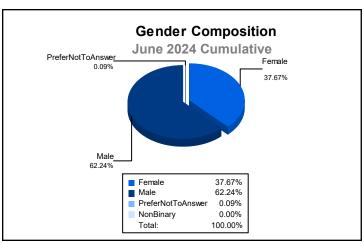
As of June 2024 Cumulative

Year	New Clubs	Dropped Clubs	Gain/ Loss Clubs	New Members	Charter Members	Reinstate Members	Transfer Members	Total Member Added	Total Members Dropped	Gain/ Loss Members
2019-2020	1	1	0	111	25	4	6	146	128	18
2020-2021	0	2	-2	82	2	4	2	90	166	-76
2021-2022	0	2	-2	175	2	32	5	214	176	38
2022-2023	1	0	1	114	24	4	5	147	145	2
2023-2024	1	0	1	102	23	2	5	132	151	-19
Average	1	1	0	117	15	9	5	146	153	-7









MBR0065 Page 2 of 2 9/11/2024 1:37:16PM